VIG Polish Money Market Fund

I series PLN

MONTHLY report - 2024 APRIL (made on: 04/30/2024)



INVESTMENT POLICY OF THE FUND

The objective of the fund is to offer to the investors calculable investment yields at low risk. The Fund Manager may exclusively invest its fund assets in bond-type assets, mainly securities issued or guaranteed by the Polish State. Furthermore, the Fund may to a limited extent invest in debt and equity securities issued or guaranteed by the European Union, or its organization, the European Central Bank or the European Investment Bank, provided that its credit rating is at least equal to that of the Polish state and is denominated in Polish zloty. Weighted average remaining duration of the assets in the portfolio of the Fund may not exceed 6 months, and the weighted average remaining life of the assets may not exceed 12 months. In addition, the remaining term of the individual securities can be no more than years, or 397 days until the next interest determination date. For the sake of liquidity, the Fund may keep its financial assets in form of bank deposit, as well. Assets of the Fund are 100% denominated in Polish zloty.

VIG Polish Moneymarket Fund is not a guaranteed investment. The risk of loss of the principal is to be borne by the investor. An investment in VIG Polish Moneymarket Fund is different from an investment in

deposits, with particular reference to the risk that the principal invested in VIG Polish Moneymarket Fund is capable of fluctuation. VIG Polish Moneymarket Fund does not rely on external support for guaranteeing the liquidity of the fund or stabilising the NAV per unit or share.

MARKET SUMMARY

In April, Polish bonds experienced a weak month: the yield curve moved higher, yields on the 3 year maturity increased by 22-, on the 5 year maturity 24-, and on the 10 year maturity 28 basis points. At the beginning of the month, the Polish central bank kept the base rate unchanged, so it remained at 5.75% in line with market expectations. The communication from the central bank governor remained hawkish, they are satisfied with the current low inflation, but potential rate cuts were not discussed by the Monetary Policy Council, because they expect the inflation to bounce back. But the scale of this increase is subject to high uncertainty. VAT on food has been reinstated this month, although the impact of this increase on prices is so far limited by market competition, but energy shields will cease to operate in the second half of the year, which will drive inflation up significantly. Based on the current expectations headline CPI may increase towards 4,5-5% around year end. Currently the inflation is 2,4% year on year in April according to the preliminary estimates, which was already a rebound from the previous month 2%. The Purchasing Managers' Index (PMI) decreased to 45.9 in April from the previous month's 48, arriving below market expectations. The index is still below the 50 threshold, indicating a contraction, as both output and new orders continued to decline due to the uncertain economic environment. Industrial production posted a fall of 6% in the third month of the year, thus arrived below market expectations. As for the state budget, the government generated a deficit of 16,663.9 million PLN in the third month of the year, bringing the 12-month rolling budget deficit to 2.75% of GDP.

GENERAL INFORMATION

VIG Investment Fund Fund Manager: Management Hungary

Custodian: Unicredit Bank Hungary Zrt.

VIG Investment Fund Main distributor:

Management Hungary

Benchmark composition: 100% WIBID 1M Index

ISIN code: HU0000711619

Start: 10/26/2012

Currency: PI N

Net Asset Value of the whole

198.220.631 PLN Fund:

104,893,513 PLN Net Asset Value of I series:


1.237554 PLN Net Asset Value per unit:

DISTRIBUTORS

Aegon Towarzystwo Ubezpieczen na Zycie Spolka

SUGGESTED MINIMUM INVESTMENT PERIOD						
3 mths	6 mths	1 yr	2 yr	3 yr	4 yr	5 yr

ASSET ALLOCATION OF THE FUND	
Asset	Weight
T-bills	54.26 %
Government bonds	26.71 %
Liabilities	-54.83 %
Receivables	54.75 %
Current account	18.81 %
Market value of open derivative positions	0.31 %
Total	100,00 %
Derivative products	26.74 %
Net corrected leverage	99.97 %
Assets with over 10% weight	
POLGB 2024/07/25 0% (Polish State)	
POLGB 2024/10/25 2,25% (Polish State)	
BTF 0 10/30/24 (French state)	
BTF 0 09/18/24 (French state)	



VIG Polish Money Market Fund

I series PLN

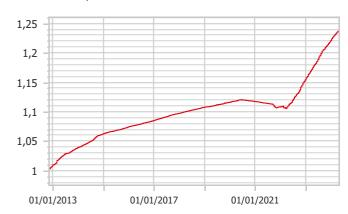
MONTHLY report - 2024 APRIL (made on: 04/30/2024)



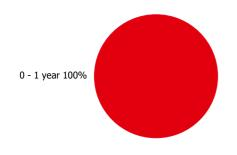
NET YIELD PERFORMANCE OF THE SERIES				
Interval	Yield of note	Benchmark yield		
YTD	1.62 %	1.91 %		
From launch	1.87 %	2.37 %		
1 month	0.42 %	0.51 %		
3 months	1.13 %	1.40 %		
2023	5.73 %	6.55 %		
2022	3.92 %	5.55 %		
2021	-0.81 %	0.26 %		
2020	0.14 %	0.42 %		
2019	0.78 %	1.18 %		
2018	0.98 %	1.45 %		
2017	1.12 %	1.47 %		
2016	0.99 %	1.44 %		
2015	1.12 %	1.53 %		
2014	2.25 %	2.23 %		

NET PERFORMANCE OF THE SERIES

net asset value per share, 10/29/2012 - 04/30/2024



Bonds by tenor:



RISK INDICATORS	
Annualized standard deviation of the fund's weekly yields-based on 1 year	0.34 %
Annualized standard deviation of the benchmark's weekly yields- based on 1 year	0.18 %
Annualized standard deviation of the fund's weekly yields-based on 3 year	0.57 %
Annualized standard deviation of the fund's weekly yields-based on 5 year	0.50 %
WAM (Weighted Average Maturity)	0.31 years
WAL (Weighted Average Life)	0.31 years

TOP 10 POSITIONS				
Asset	Туре	Counterparty / issuer	Maturity	
POLGB 2024/07/25 0%	zero coupon	Polish State	07/25/2024	27.44 %
POLGB 2024/10/25 2,25%	interest-bearing	Polish State	10/25/2024	24.18 %
BTF 0 10/30/24	zero coupon	French state	10/30/2024	15.52 %
BTF 0 09/18/24	zero coupon	French state	09/18/2024	11.41 %
POLGB 2024/05/25	interest-bearing	Polish State	05/25/2024	2.59 %

CREDIT PROFILE			
Issuer	Rating*	Country	Weight
Francia Állam	AA	FR	26.93 %
Lengyel Állam	А	PL	54.20 %

^{*:} Average rating of the big three credit rating agencies (S&P, Moody's, Fitch)

Legal declaration

The recent document qualifies as Portfolio Report according to the Kbftv. requirements. It contains the following elements based on the last net asset value of the reporting month: presentation of the assets of the fund regarding asset type of portfolio investment and regarding other categories detailed in its investment policy; list of assets (issuers) representing more than 10% of the portfolio; net asset value of the fund, including the cumulated and the calculated value per unit share. Investors are kindly advised, that past performance of the fund does not guarantee future performance. The returns presented are to be considered without applicable taxes, distribution fees and commissions, fees related to account keeping and other costs in relation with holding an investment fund unit. Information presented in Portfolio Report are for information purposes only, not intended to serve as investment advice, or any other offer. Investors are kindly advised to carefully read the Key Investors Document and Prospectus of the fund, in order to understand the risks of investing into the fund, and to be able to make an informed investor decision. The referred documents are available at the distribution locations and on the official website of VIG Fund Management Zrt. VIG Investment Fund Management Hungary | 1091 Budapest, Üllői út 1. | +36 1 477 4814 | alapkezelo@am.vig | www.vigam.hu