VIG Emerging Europe Bond Investment Fund

PI series PLN MONTHLY report - 2024 MARCH (made on: 03/31/2024)



INVESTMENT POLICY OF THE FUND

The Fund aims to achieve capital growth by investing in bonds of emerging European countries and state-owned companies. The Fund does not apply credit rating restrictions: it may purchase securities of any country or company with any long-term credit rating. The Fund aims for the highest possible capital growth alongside reasonable risk-taking. The Fund primarily purchases foreign currency emerging market bonds, in addition to which it holds Hungarian local currency short-term and long-term bonds for diversification and liquidity management purposes. The bond portfolio may also include short-term, long-term, fixed or floating-rate, structured and convertible bonds issued by mortgage credit institutions, other credit institutions, local governments or other business entities. The core of the Fund's investments is Central Eastern Europe (Hungary, Croatia, Poland, Romania, Slovakia, Ukraine), South East Europe (Serbia, Turkey), the Baltics (Latvia, Lithuania) and the Commonwealth of Independent States (Azerbaijan, Belarus, Kazakhstan, Russia, Georgia, Armenia) and bonds of majority state-owned companies, in addition to which the Fund holds short-term and long-term Hungarian government securities for diversification and liquidity management purposes. The target weight for bond exposures in the Fund in the 16 countries listed (target countries) is 95%. We do not set a limit on debt classification in the Fund. The Fund may only conclude derivative transactions for hedging purposes, or in the interest of establishing an efficient portfolio. The Fund may also hold non-leveraged bond-type collective investment forms. The Fund may also take on significant foreign currency exposure, which is normally covered 100% by the Fund Manager in the target currency (USD), but depending on market conditions, the Fund may also hold open foreign currency positions.

MARKET SUMMARY

Last month, the U.S. inflation data came in stronger-than-expected for a second consecutive month, indicating a slowdown in the pace of disinflation. The Bank of Japan made a historical move of ending an era of negative interest rates with a hike and removed yield-curve-control. Meanwhile, Bank of England sounded more convinced to lower rates, while the SNB surprisingly cut. ECB's Lagarde suggested that June remains the most likely timing for the first rate cut. Jerome Powell restated that the Fed has a room to assess the data before deciding to cut rates later this year. The ISM manufacturing index surprisingly moved back above the 50 threshold in March, while services one declined somewhat. OPEC members confirmed their output cuts for the second quarter of the year. EGB and UST yields increased, curves steepened, on strong US data. BTPs recovered their initial weakness, with the 10Y spread to Bund moving back to 140bp. Equity indices returned weak. In the European corporate credit market, senior investment grade spreads tightened slightly, while high yield spreads widened a tad. In FX, EUR-USD rallied back above 1.08, while the JPY and the CNY are still lagging. Brent prices jumped above \$90/bbl as geopolitical tensions in the Middle East escalated. We slightly increased exposure to Kazakhstan, Poland, Romania and Turkey along with closed positions in the U.S. treasury bills while other fund's positions remained unchanged throughout last month.

GENERAL INFORMATION

Fund Manager:	VIG Investment Fund Management Hungary
Custodian:	Unicredit Bank Hungary Zrt.
Main distributor:	VIG Investment Fund Management Hungary
Benchmark composition:	Fund has no benchmark
ISIN code:	HU0000724273
Start:	12/29/2020
Currency:	PLN
Net Asset Value of the whole Fund:	5,043,900 EUR
Net Asset Value of PI series:	PLN
Net Asset Value per unit:	0.646968 PLN


DISTRIBUTORS

Aegon Towarzystwo Ubezpieczen na Zycie Spolka, VIG Asset Management Hungary Plc.

SUGGESTED MINIMUM INVESTMENT PERIOD						
3 mths	6 mths	1 yr	2 yr	3 yr	4 yr	5 yr

ASSET ALLOCATION OF THE FUND		
Asset	Weight	
Government bonds	96.99 %	
Corporate bonds	4.64 %	
Current account	0.81 %	
Receivables	0.56 %	
Liabilities	-0.49 %	
Market value of open derivative positions	-2.50 %	
Total	100,00 %	
Derivative products	2.08 %	
Net corrected leverage	100.00 %	
Assets with over 10% weight		

There is no such instrument in the portfolio

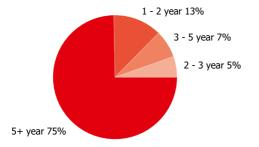


VIG Emerging Europe Bond Investment Fund

PI series PLN MONTHLY report - 2024 MARCH (made on: 03/31/2024)


NET YIELD PERFORMANCE OF THE SERIES			
Interval	Yield of note	Benchmark yield	
YTD	0.00 %		
From launch	-12.53 %		
1 month	0.00 %		
3 months	0.00 %		
2023	0.00 %		
2022	-33.48 %		
2021	-5.06 %		

Bonds by tenor:



NET PERFORMANCE OF THE SERIES

net asset value per share, 12/11/2007 - 03/31/2024



Benchmark

RISK INDICATORS	
Annualized standard deviation of the fund's weekly yields- based on 1 year	no data
Annualized standard deviation of the benchmark's weekly yields- based on 1 year	no data
Annualized standard deviation of the fund's weekly yields- based on 3 year	0.00 %
Annualized standard deviation of the fund's weekly yields- based on 5 year	0.00 %
WAM (Weighted Average Maturity)	7.57 years
WAL (Weighted Average Life)	9.68 years

TOP TO POSITIONS			
Asset	Туре	Counterparty / issuer	Maturity
QATAR 3.4 04/16/25	interest-bearing	State of Qatar	04/16/2025 9.18 %
REPHUN 2032/09/22 6,25% USD	interest-bearing	Államadósság Kezelő Központ	09/22/2032 7.67 %
TURKEY 6 03/25/27	interest-bearing	Turkish State	03/25/2027 5.46 %
UKRAIN 9 3/4 11/01/30	interest-bearing	Ukrainian State	11/01/2030 5.20 %
TURKEY 7 5/8 04/26/29	interest-bearing	Turkish State	04/26/2029 4.85 %
MHPSA 6 1/4 09/19/29	interest-bearing	MHP Lux S.A.	09/19/2029 4.64 %
Republic of HUNGARY 2041/03/29 7,625% USD	interest-bearing	Államadósság Kezelő Központ	03/29/2041 4.62 %
KAZAKS 6.5 07/21/45	interest-bearing	Kazakh State	07/21/2045 4.18 %
ROMANI USD 2044/01/22 6,125%	interest-bearing	Romanian State	01/22/2044 4.00 %
TURKEY 6 5/8 02/17/45	interest-bearing	Turkish State	02/17/2045 3.99 %

Legal declaration

The recent document qualifies as Portfolio Report according to the Kbftv. requirements. It contains the following elements based on the last net asset value of the reporting month: presentation of the assets of the fund regarding asset type of portfolio investment and regarding other categories detailed in its investment policy; list of assets (issuers) representing more than 10% of the portfolio; net asset value of the fund, including the cumulated and the calculated value per unit share. Investors are kindly advised, that past performance of the fund does not guarantee future performance. The returns presented are to be considered without applicable taxes, distribution fees and commissions, fees related to account keeping and other costs in relation with holding an investment fund unit. Information presented in the Portfolio Report are for information purposes only, not intended to serve as investment advice, or any other offer. Investors are kindly advised to carefully read the Key Investors Document and Prospectus of the fund, in order to understand the risks of investing into the fund, and to be able to make an informed investor decision. The referred documents are available at the distribution locations and on the official website of VIG Fund Management Zrt. VIG Investment Fund Management Hungary | 1091 Budapest, Üllői út 1. | +36 1 477 4814 | alapkezelo@am.vig | www.vigam.hu

