■ VIG Central European Equity Investment Fund

B series EUR MO

MONTHLY report - 2023 DECEMBER (made on: 12/31/2023)



INVESTMENT POLICY OF THE FUND

The Fund purchases stocks issued by companies in Central and Eastern European region (primarily Hungary, the Czech Republic, Poland, Austria, Romania, secondarily Slovenia, Croatia, Russia, Turkey), but it may also invest in the stocks of other developing and developed foreign companies as well as other collective investment securities. The Fund may hedge some or all of its foreign currency risk using forward currency positions against the target currency composition of the Fund, i.e., the current settlement currency of the benchmark (CEE region currencies), depending on the market processes. In addition, the use of equity and index futures is permitted in order to effectively build the Fund's portfolio. To ensure liquidity, the Fund wishes to add government securities issued by the Government Debt Management Agency on behalf of the Hungarian State to its portfolio. There is no possibility for making individual investor decisions in respect of the Fund.

MARKET SUMMARY

The main event in December was the central bank's interest rate decision meeting. It is now accepted view that inflation has been contained and the year-on-year figure has been falling for months, but the big question was how the Fed would respond. At the post-meeting press briefing, investors got an answer to that question, wrapped in as a Christmas present. Based on Fed Chairman Jerome Powell's statements, investors can take it for granted that the cycle of rate hikes is over and the higher-for-longer principle on interest rates is also over. While the Chairman hinted that interest rate policy will continue to be determined by macro data, investors read between the lines that not only will there be no more rate hikes, but that there will be rate cuts in 2024. As a result, market participants have started to raise their target rates for next year. There are, of course, analysts who believe that early rate cuts are a throwback to the 1970s, when the Fed started cutting rates early and inflation started to rise again. The Hungarian National Bank cut its base rate by another 75 basis points to 10.75%, and inflation also fell further in November, now at 7.9%, and according to the Hungarian Central Statistical Office, it could fall below 7% in December. The only change in the MNB's communication was that they no longer consider it out of the question that they could cut rates by as much as 100 basis points next time. Vice President Barnabas Virág said that the rate cut would become data-dependent and that if justified, they would not rule out cutting rates by more than 75 basis points. Meanwhile, the forint remained relatively stable against the euro, it did not move significantly from around 380 level.

GENERAL INFORMATION

Fund Manager: VIG Investment Fund Management Hungary

Custodian: Erste Bank Hungary Zrt.

Main distributor: VIG Investment Fund

Management Hungary
45% MSCI Emerging Markets
Poland Net Total Return Local
Index + 15% MSCI Austria Net

Total Return + 15% MSCI

Benchmark composition: Emerging Markets Czech Republic Net Total Return Local Index +

15% MSCI Emerging Markets Hungary Net Total Return Local Index + 10% MSCI Romania Net

Total Return

ISIN code: HU0000705926

Start: 10/29/2007

Currency: EUR

Net Asset Value of the whole

Fund:

22,659,152,210 HUF

Net Asset Value of B series: 4,718,555 EUR

Net Asset Value per unit: 5.945168 EUR

DISTRIBUTORS


Aegon Towarzystwo Ubezpieczen na Zycie Spolka, Aegon Životná poisťovňa, a.s., Concorde Securities Ltd., Conseq Investment Management, a.s., ERSTE Group Bank AG Austria, Erste Investment Plc., OTP Bank Nyrt., Raiffeisen Bank cPlc., SC Aegon ASIGURARI DE VIATA SA, SPB Befektetési Zrt., VIG Asset Management Hungary Plc.

SUGGESTED MINIMUM INVESTMENT PERIOD

3 mths 6 mths 1 yr	2 yr 3 yr	4 yr 5 yr
--------------------	-----------	-----------

ASSET ALLOCATION OF THE FUND		
Asset	Weight	
International equities	78.46 %	
Hungarian equities	14.86 %	
T-bills	1.76 %	
Collective securities	0.00 %	
Current account	5.07 %	
Liabilities	-0.16 %	
Receivables	0.02 %	
Market value of open derivative positions	0.00 %	
Total	100,00 %	
Derivative products	10.31 %	
Net corrected leverage	110.27 %	
Assets with over 10% weight		

There is no such instrument in the portfolio



■ VIG Central European Equity Investment Fund

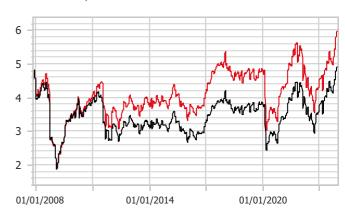
B series EUR MONTHLY report - 2023 DECEMBER (made on: 12/31/2023)



NET YIELD PERFORMANCE OF THE SERIES					
Interval	Yield of note	Benchmark yield			
YTD	38.79 %	37.38 %			
From launch	1.20 %	-0.02 %			
1 month	4.60 %	3.86 %			
3 months	19.16 %	17.56 %			
2023	38.79 %	37.38 %			
2022	-20.75 %	-17.49 %			
2021	31.77 %	31.82 %			
2020	-14.89 %	-14.70 %			
2019	7.88 %	8.98 %			
2018	-11.48 %	-11.17 %			
2017	26.40 %	25.36 %			
2016	8.01 %	6.67 %			
2015	-0.97 %	-2.27 %			
2014	-3.18 %	-5.06 %			
2013	-3.93 %	-6.47 %			

NET PERFORMANCE OF THE SERIES

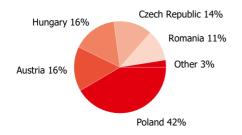
net asset value per share, 10/29/2007 - 12/31/2023



VIG Central European Equity Investment Fund B series

Benchmark

Stocks by countries



RISK INDICATORS	
Annualized standard deviation of the fund's weekly yields-based on 1 year	16.58 %
Annualized standard deviation of the benchmark's weekly yields- based on 1 year	16.55 %
Annualized standard deviation of the fund's weekly yields-based on 3 year	22.93 %
Annualized standard deviation of the fund's weekly yields-based on 5 year	24.58 %
WAM (Weighted Average Maturity)	0.02 years
WAL (Weighted Average Life)	0.02 years

TOP 10 POSITIONS				
Asset	Туре	Counterparty / issuer	Maturity	
OTP Bank törzsrészvény	share	National Building Society and Commercial Bank Plc. (OTP Bank Plc.)		9.68 %
Erste Bank	share	ERSTE BANK AG		7.89 %
CEZ	share	CEZ A.S		7.67 %
PKO Bank	share	PKO Bank		6.36 %
Polski Koncern Naftowy	share	PL Koncern Naftowy		4.55 %
WIG20 INDEX FUT Mar24 Buy	derivative	Erste Bef. Hun	03/15/2024	4.51 %
Dino Polska SA	share	DINO POLSKA SA		4.04 %
POWSZECHNY ZAKŁAD UBEZPIECZEŃ	share	POWSZECHNY ZAKŁAD UBEZPIECZEŃ		3.78 %
Bank Pekao SA	share	Bank Pekao SA		3.76 %
BANCA TRANSILVANIA	share	BANCA TRANSILVANIA		3.74 %

Legal declaration

The recent document qualifies as Portfolio Report according to the Kbftv. requirements. It contains the following elements based on the last net asset value of the reporting month: presentation of the assets of the fund regarding asset type of portfolio investment and regarding other categories detailed in its investment policy; list of assets (issuers) representing more than 10% of the portfolio; net asset value of the fund, including the cumulated and the calculated value per unit share. Investors are kindly advised, that past performance of the fund does not guarantee future performance. The returns presented are to be considered without applicable taxes, distribution fees and commissions, fees related to account keeping and other costs in relation with holding an investment fund unit. Information presented in the Portfolio Report are for information purposes only, not intended to serve as investment advice, or any other offer. Investors are kindly advised to carefully read the Key Investors Document and Prospectus of the fund, in order to understand the risks of investing into the fund, and to be able to make an informed investor decision. The referred documents are available at the distribution locations and on the official