VIG BondMaxx Total Return Bond Investment Fund





INVESTMENT POLICY OF THE FUND

The Fund is a total return investment fund that aims to create a portfolio consisting of bond-type assets through active portfolio management that achieves annualised capital growth for investors higher than the benchmark over a 3-year time horizon. It intends to achieve this objective primarily through asset allocation in global bond markets.

The Fund invests exclusively in bond-type instruments. The Fund's investment universe focuses on developed market government bonds, developed market corporate bonds, local currency emerging market government bonds and hard currency emerging market government and corporate bonds. The primary source of return for the Fund is asset allocation across bond-type asset classes. The asset allocation is based on an "investment clock" approach that uses economic data analysis to determine the position of major regions within a growth cycle. This is complemented by the forecasting of expected movements in real interest rates and inflation expectations, which are also crucial for the allocation across bond markets. Portfolio managers use all these as the basis for making allocation decisions, overweighting the best performing bond asset class in any current economic cycle based on experience and expectations. In the investment process, portfolio managers optimise the interest rate and credit risk of the overall fund and of the exposures to individual bond markets in order to achieve the investment objective.

MARKET SUMMARY

Last month, in the US, November JOLTS job openings was reported weaker of the market consensus, while the ISM services index moved to a slight increase in activity in November. In Germany, both factory orders and industrial production contracted more than forecasted in October and Italy's services PMI for November pointed to further weakness. The last month of 2023 was mostly about important central bank meetings. The message from the Fed's dot plot and Mr. Powell was unequivocal dovish, while the ECB and the Bank of England did not support the aggressive rate cut expectations priced in by markets. The Eurozone composite PMI disappointed, moving back further into contractionary territory. The bull run in the government bond market continued, while the stock-market rally started to fade, limiting this month's gains, despite stayed at elevated levels. In FX, the USD weakened further across the board, with EUR-USD reaching the 1.10 area. The fund still keeps its Ukrainian exposure, and waits for improvement in the Ukrainian-Russia war; no significant changes to the fund's composition were made, except for adding to the Italian government bonds positions, further intention to raise exposure to the core rates markets while decreasing Hungarian risk stays in place.

GENERAL INFORMATION

Fund Manager:	VIG Investment Fund Management Hungary
Custodian:	Raiffeisen Bank Zrt.
Main distributor:	VIG Investment Fund Management Hungary
Benchmark composition:	Hurdle rate, annual 9%
ISIN code:	HU0000709605
Start:	01/12/2011
Currency:	HUF
Net Asset Value of the whole Fund:	17,896,917,142 HUF
Net Asset Value of I series:	11,637,291,048 HUF
Net Asset Value per unit:	1.686182 HUF


DISTRIBUTORS

Equilor Befektetési Zrt, Raiffeisen Bank cPlc., UniCredit Bank Hungary cPlc., VIG Asset Management Hungary Plc.



ASSET ALLOCATION OF THE FUND Asset Weight Government bonds 33.15 % T-bills 24.65 % Collective securities 18.25 % Corporate bonds 17.73 % Mortgage debentures 1.18 % Current account 4.46 % Market value of open derivative positions 0.84 % Liabilities -0.35 % Receivables 0 11 % Total 100,00 % Derivative products 120.27 % Net corrected leverage 115.45 % Assets with over 10% weight

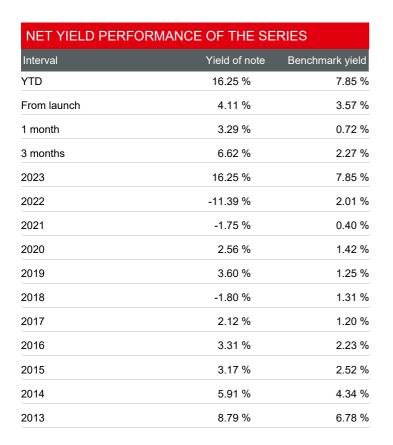
There is no such instrument in the portfolio



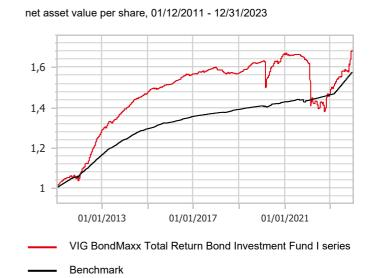
VIG BondMaxx Total Return Bond Investment Fund



F MONTHLY report - 2023 DECEMBER (made on: 12/31/2023)



NET PERFORMANCE OF THE SERIES



ASSET MANAGEMENT

HUNGARY

RISK INDICATORS	
Annualized standard deviation of the fund's weekly yields- based on 1 year	4.04 %
Annualized standard deviation of the benchmark's weekly yields- based on 1 year	0.45 %
Annualized standard deviation of the fund's weekly yields- based on 3 year	6.95 %
Annualized standard deviation of the fund's weekly yields- based on 5 year	6.02 %
WAM (Weighted Average Maturity)	3.37 years
WAL (Weighted Average Life)	4.14 years

TOP 10 POSITIONS

Asset	Туре	Counterparty / issuer	Maturity			
US 5YR NOTE (CBT) Mar24 Buy	derivative	Raiffeisen Hun	03/28/2024	12.84 %		
US T-Bill 10/31/24	zero coupon	USA	10/31/2024	9.16 %		
iShares USD TIPS UCITS ETF	investment note	iShares USD TIPS UCITS ETF		8.89 %		
LONG GILT FUTURE Mar24 Buy	derivative	Raiffeisen Hun	03/26/2024	6.31 %		
BTF 0 04/17/24	zero coupon	French state	04/17/2024	5.93 %		
US 10YR NOTE (CBT)Mar24 Buy	derivative	Raiffeisen Hun	03/19/2024	5.24 %		
US LONG BOND(CBT) Mar24 Buy	derivative	Raiffeisen Hun	03/19/2024	4.84 %		
iShares USD Corp Bond UCITS ETF	investment note	iShares USD Corp Bond UCITS ETF		4.55 %		
RATB 0 01/25/24	zero coupon	Austrian State	01/25/2024	4.27 %		
iShares USD Short Duration Corp Bond UCITS ETF	investment note	iShares USD Short Duration Corp Bond UCITS ETF		3.81 %		

Legal declaration

The recent document qualifies as Portfolio Report according to the Kbftv. requirements. It contains the following elements based on the last net asset value of the reporting month: presentation of the assets of the fund regarding asset type of portfolio investment and regarding other categories detailed in its investment policy; list of assets (issuers) representing more than 10% of the portfolio; net asset value of the fund, including the cumulated and the calculated value per unit share. Investors are kindly advised, that past performance of the fund does not guarantee future performance. The returns presented are to be considered without applicable taxes, distribution fees and commissions, fees related to account keeping and other costs in relation with holding an investment fund information presented in the Portfolio Report are for information purposes only, not intended to serve as investment advice, or any other offer. Investors are kindly advised to carefully read the Key Investors Document and Prospectus of the fund, in order to understand the risks of investing into the fund, and to be able to make an informed investor decision. The referred documents are available at the distribution locations and on the official

website of VIG Fund Management Zrt. VIG Investment Fund Management Hungary | 1091 Budapest, Üllői út 1. | +36 1 477 4814 | alapkezelo@am.vig | www.vigam.hu