# VIG Hungarian Money Market Investment Fund

WEEKLY report - 2023 OCTOBER (made on: 10/30/2023) A series HUF



# INVESTMENT POLICY OF THE FUND

The Fund's aim is to function as a stable, low-risk form of investment, while providing investors with higher returns than they could expect from bank deposits. In order to ensure liquidity, the Fund intends primarily to hold in its portfolio government bonds and discount treasury bills issued by the Government Debt Management Agency (ÁKK) and bonds issued by the National Bank of Hungary (MNB). The weighted average maturity (WAM) of the assets in the portfolio may not exceed 6 months and the weighted average life (WAL) of the assets may not exceed 12 months. The Fund may hold in its portfolio low-risk debt securities issued by banks and companies, which are expected to provide higher returns than government securities and are denominated primarily in HUF, but also in other currencies. The Fund may also invest to a limited extent in government securities or guaranteed bonds issued by the OECD or a G20 country, or any debt security issued or guaranteed by the central government or a regional or local government or the central bank of any EU Member State, or by the European Union, the European Central Bank or the European Investment Bank. The weighted average maturity (WAM) of the assets in the portfolio may not exceed 6 months and the weighted average life (WAL) of the assets may not exceed 12 months. In addition, the remaining time to maturity of each security is a maximum of 2 years and a maximum of 397 days until the nearest interest-rate determination date. The Fund may also keep its liquid assets in bank deposits. The fund may hold a limited amount of foreign currency assets in its portfolio, but only subject to the full hedging of currency risk.

Aegon Moneymarket Fund is not a guaranteed investment. The risk of loss of the principal is to be borne by the investor. An investment in Aegon Moneymarket Fund is different from an investment in deposits, with particular reference to the risk that the principal invested in Aegon Moneymarket Fund is capable of fluctuation. Aegon Moneymarket Fund does not rely on external support for guaranteeing the liquidity of the fund or stabilising the NAV per unit or share.

## **MARKET SUMMARY**

## **GENERAL INFORMATION**

VIG Investment Fund Fund Manager: Management Hungary

Custodian: Unicredit Bank Hungary Zrt.

VIG Investment Fund Main distributor: Management Hungary

Benchmark composition: 100% ZMAX Index

HU0000702303 ISIN code:

Start: 09/25/2002

HUF Currency:

Net Asset Value of the whole

29.954.822.769 HUF

Net Asset Value of A series: 19,909,752,871 HUF

Net Asset Value per unit: 2.725905 HUF


#### **DISTRIBUTORS**

Commerzbank Zrt., CONCORDE Értékpapír Zrt., Equilor Befektetési Zrt, Erste Befektetési Zrt., OTP Bank Nyrt., Raiffeisen Bank Zrt., SPB Befektetési Zrt., Unicredit Bank Hungary Žrt., VIG Befektetési Alapkezelő Magyarország Zrt.

### SUGGESTED MINIMUM INVESTMENT PERIOD

2 yr 4 yr 3 mths 6 mths 1 yr 3 yr 5 yr

Asset	Weight
T-bills	44.70 %
Government bonds	23.33 %
Corporate bonds	12.39 %
Deposit	9.89 %
Current account	9.71 %
Liabilities	-0.03 %
Receivables	0.02 %
Market value of open derivative positions	0.00 %
Total	100,00 %
Derivative products	14.19 %
Net corrected leverage	100.00 %
Assets with over 10% weight	
2023A (Államadósság Kezelő Központ Zrt.)	
D240430 (Államadósság Kezelő Központ Zrt.)	



# ■ VIG Hungarian Money Market Investment Fund

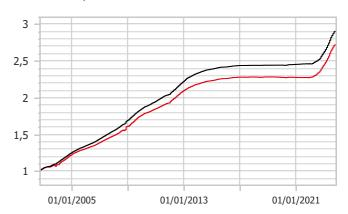
A series HUF WEEKLY report - 2023 OCTOBER (made on: 10/30/2023)



NET YIELD PERFORMANCE OF THE SERIES				
Interval	Yield of note	Benchmark yield		
From launch	4.84 %	5.16 %		
1 month	0.71 %	0.63 %		
3 months	2.74 %	2.68 %		
6 months	7.27 %	6.97 %		
2022	7.02 %	5.90 %		
2021	-0.02 %	0.39 %		
2020	-0.03 %	0.44 %		
2019	-0.24 %	0.05 %		
2018	0.09 %	0.05 %		
2017	0.05 %	0.11 %		
2016	0.83 %	0.81 %		
2015	1.33 %	1.25 %		
2014	2.21 %	2.46 %		
2013	4.54 %	5.23 %		

# **NET PERFORMANCE OF THE SERIES**

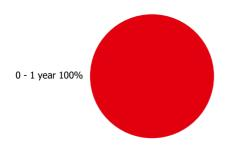
net asset value per share, 09/25/2002 - 10/30/2023



VIG Hungarian Money Market Investment Fund A series

--- Benchmark

## Bonds by tenor:



RISK INDICATORS	
Annualized standard deviation of the fund's weekly yields-based on 1 year	0.74 %
Annualized standard deviation of the benchmark's weekly yields- based on 1 year	0.70 %
Annualized standard deviation of the fund's weekly yields-based on 3 year	0.96 %
Annualized standard deviation of the fund's weekly yields-based on 5 year	0.86 %
WAM (Weighted Average Maturity)	0.30 years
WAL (Weighted Average Life)	0.29 years

TOP 10 POSITIONS					
Asset	Туре	Counterparty / issuer	Maturity		
Magyar Államkötvény 2023/A	interest-bearing	Államadósság Kezelő Központ Zrt.	11/24/2023	14.42 %	
D240430	zero coupon	Államadósság Kezelő Központ Zrt.	04/30/2024	11.31 %	
EUR Betét	Betét	OTP Bank	10/31/2023	9.97 %	
D240821	zero coupon	Államadósság Kezelő Központ Zrt.	08/21/2024	9.96 %	
Magyar Államkötvény 2024/B	interest-bearing	Államadósság Kezelő Központ Zrt.	06/26/2024	9.10 %	
D231129	zero coupon	Államadósság Kezelő Központ Zrt.	11/29/2023	6.50 %	
D240221	zero coupon	Államadósság Kezelő Központ Zrt.	02/21/2024	4.39 %	
BTF 0 01/24/24	zero coupon	Francia Állam	01/24/2024	3.80 %	
MAEXIM 16 03/14/24	interest-bearing	Magyar Export-Import Bank Zrt.	03/14/2024	3.74 %	
D231227	zero coupon	Államadósság Kezelő Központ Zrt.	12/27/2023	3.53 %	

CREDIT PROFILE					
Issuer	Rating*	Country	Weight		
Államadósság Kezelő Központ Zrt.	BBB	HU	63.93 %		
Magyar Export-Import Bank Zrt.	BBB	HU	12.49 %		
Országos Takarékpénztár és Kereskedelmi Bank Nyrt.	BBB	HU	9.97 %		
Francia Állam	AA	FR	3.80 %		
Osztrák Állam	AA	AT	0.85 %		

<sup>\*:</sup> Average rating of the big three credit rating agencies (S&P, Moody's, Fitch)

The recent document qualifies as Portfolio Report according to the Kbftv. requirements. It contains the following elements based on the last net asset value of the reporting month: presentation of the assets of the fund regarding asset type of portfolio investment and regarding other categories detailed in its investment policy; list of assets (issuers) representing more than 10% of the portfolio; net asset value of the fund, including the cumulated and the calculated value per unit share. Investors are kindly advised, that past performance of the fund does not guarantee future performance. The returns presented are to be considered without applicable taxes, distribution fees and commissions, fees related to account keeping and other costs in relation with holding an investment fund unit. Information presented in the Portfolio Report are for information purposes only, not intended to serve as investment advice, or any other offer. Investors are kindly advised to carefully read the Key Investors Document and Prospectus of the fund, in order to understand the risks of investing into the fund, and to be able to make an informed investor decision. The referred documents are available at the distribution locations and on the official website of VIG Fund Management Zrt. VIG Investment Fund Management Hungary | 1091 Budapest, Üllői út 1. | +36 1 477 4814 | alapkezelo@am.vig | www.vigam.hu