# VIG Emerging Europe Bond Investment Fund

R series HUF MONTHLY report - 2023 AUGUST (made on: 08/31/2023)



## INVESTMENT POLICY OF THE FUND

The Fund aims to achieve capital growth by investing in bonds of emerging European countries and state-owned companies. The Fund does not apply credit rating restrictions: it may purchase securities of any country or company with any long-term credit rating. The Fund aims for the highest possible capital growth alongside reasonable risk-taking. The Fund primarily purchases foreign currency emerging market bonds, in addition to which it holds Hungarian local currency short-term and long-term bonds for diversification and liquidity management purposes. The bond portfolio may also include short-term, long-term, fixed or floating-rate, structured and convertible bonds issued by mortgage credit institutions, other credit institutions, local governments or other business entities. The core of the Fund's investments is Central Eastern Europe (Hungary, Croatia, Poland, Romania, Slovakia, Ukraine), South East Europe (Serbia, Turkey), the Baltics (Latvia, Lithuania) and the Commonwealth of Independent States (Azerbaijan, Belarus, Kazakhstan, Russia, Georgia, Armenia) and bonds of majority state-owned companies, in addition to which the Fund holds short-term and long-term Hungarian government securities for diversification and liquidity management purposes. The target weight for bond exposures in the Fund in the 16 countries listed (target countries) is 95%. We do not set a limit on debt classification in the Fund. The Fund may only conclude derivative transactions for hedging purposes, or in the interest of establishing an efficient portfolio. The Fund may also hold non-leveraged bond-type collective investment forms. The Fund may also take on significant foreign currency exposure, which is normally covered 100% by the Fund Manager in the target currency (USD), but depending on market conditions, the Fund may also hold open foreign currency positions.

### MARKET SUMMARY

In the Eurozone, headline inflation was unchanged at 5.3% YoY last month, while core inflation slowed down by 0.2 percentage points to 5.3% YoY. This makes the ECB's upcoming decision difficult to forecast. In the United States, JOLTS job openings surprised to the downside in July, the core PCE inflation stabilized at 0.2% month-over-month and personal spending further increased. In China, the PMIs for August indicated broad-based weakness in economic activity, with early signs of stabilization in the manufacturing sector. Weaker-than-expected US labour market data boosted USTs, taking the 10Y yield back to the 4% area, and weighed on the USD, which lost some recent strength. Recovery in global equity prices continued, although with slow momentum. European corporate credit was mixed, non-financial investment-grade seniors drifted gradually wider while bank spreads were almost flat. We increased exposure to Azeri, Hungarian and Kazakh government bonds along with opening positions in the US treasury bills.

## GENERAL INFORMATION

Fund Manager:	VIG Investment Fund Management Hungary
Custodian:	Unicredit Bank Hungary Zrt.
Main distributor:	VIG Investment Fund Management Hungary
Benchmark composition:	The fund has no benchmark
ISIN code:	HU0000724257
Start:	12/29/2020
Currency:	HUF
Net Asset Value of the whole Fund:	3,310,104 EUR
Net Asset Value of R series:	HUF
Net Asset Value per unit:	0.688081 HUF

## DISTRIBUTORS


Raiffeisen Bank Zrt., VIG Befektetési Alapkezelő Magyarország Zrt.

SUGGESTED MINIMUM INVESTMENT PERIOD						
3 mths	6 mths	1 yr	2 yr	3 yr	4 yr	5 yr

### ASSET ALLOCATION OF THE FUND

Asset	Weight
Government bonds	89.19 %
Corporate bonds	6.39 %
T-bills	2.46 %
Current account	2.75 %
Receivables	2.33 %
Liabilities	-0.07 %
Market value of open derivative positions	-3.00 %
Total	100,00 %
Derivative products	2.99 %
Net corrected leverage	99.99 %
Assets with over 10% weight	

There is no such instrument in the portfolio



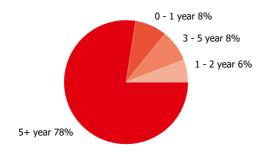
## VIG Emerging Europe Bond Investment Fund

R series HUF

MONTHLY report - 2023 AUGUST (made on: 08/31/2023)

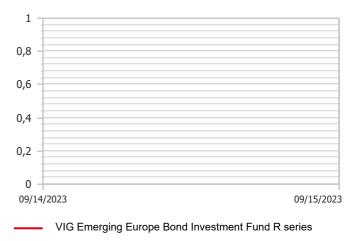
NET YIELD PERFORMANCE OF THE SERIES			
Interval	Yield of note	Benchmark yield	
From start	-13.06 %		
1 month	0.00 %		
3 months	0.00 %		
2022	-28.23 %		
2021	-4.00 %		

### Bonds by tenor:



## NET PERFORMANCE OF THE SERIES

#### net asset value per share, 12/30/2016 - 08/31/2023



Benchmark 

RISK INDICATORS	
Annualized standard deviation of the fund's weekly yields	;-
based on 1 year	

based on 1 year	no data
Annualized standard deviation of the benchmark's weekly yields- based on 1 year	no data
Annualized standard deviation of the fund's weekly yields- based on 3 year	28.31 %
Annualized standard deviation of the fund's weekly yields- based on 5 year	28.31 %
WAM (Weighted Average Maturity)	8.20 years
WAL (Weighted Average Life)	10.62 years

Asset	Туре	Counterparty / issuer	Maturity	
TURKEY 6 03/25/27	interest-bearing	Török Állam	03/25/2027	8.10 %
TURKEY 2036/03/17 6.875% USD	interest-bearing	Török Állam	03/17/2036	7.59 %
UKRAIN 9 3/4 11/01/30	interest-bearing	Ukrán állam	11/01/2030	6.57 %
MHPSA 6 1/4 09/19/29	interest-bearing	MHP Lux S.A.	09/19/2029	6.33 %
KAZAKS 6.5 07/21/45	interest-bearing	Kazah állam	07/21/2045	5.87 %
ROMANI USD 2044/01/22 6,125%	interest-bearing	Román Állam	01/22/2044	5.82 %
REPHUN 2032/09/22 6,25% USD	interest-bearing	Államadósság Kezelő Központ Zrt.	09/22/2032	5.77 %
KAZAKS 5.125 07/21/25	interest-bearing	Kazah állam	07/21/2025	5.71 %
AZERBJ 4 3/4 03/18/24	interest-bearing	Azerbajdzsáni Köztársaság	03/18/2024	5.61 %
TURKEY 6 5/8 02/17/45	interest-bearing	Török Állam	02/17/2045	5.60 %

#### Legal declaration

TOP 10 POSITIONS

The recent document qualifies as Portfolio Report according to the Kbftv. requirements. It contains the following elements based on the last net asset value of the reporting month: presentation of the assets of the fund regarding asset type of portfolio investment and regarding other categories detailed in its investment policy; list of assets (issuers) representing more than 10% of the portfolio; net asset value of the fund, including the cumulated and the calculated value per unit share. Investors are kindly advised, that past performance of the fund does not guarantee future performance. The returns presented are to be considered without applicable taxes, distribution fees and commissions, fees related to account keeping and other costs in relation with holding an investment fund unit. Information presented in the Portfolio Report are for information purposes only, not intended to serve as investment advice, or any other offer. Investors are kindly advised to carefully read the Key Investors Document and Prospectus of the fund, in order to understand the risks of investing into the fund, and to be able to make an informed investor decision. The referred documents are available at the distribution locations and on the official website of VIG Fund Management Zrt. VIG Investment Fund Management Hungary | 1091 Budapest, Üllői út 1. | +36 1 477 4814 | alapkezelo@am.vig | www.vigam.hu

