# VIG BondMaxx Total Return Bond Investment Fund

P series PLN MONTHLY report - 2023 JULY (made on: 07/31/2023)



## INVESTMENT POLICY OF THE FUND

The Fund is a total return investment fund that aims to create a portfolio consisting of bond-type assets through active portfolio management that achieves annualised capital growth for investors higher than the benchmark over a 3-year time horizon. It intends to achieve this objective primarily through asset allocation in global bond markets.

The Fund invests exclusively in bond-type instruments. The Fund's investment universe focuses on developed market government bonds, developed market corporate bonds, local currency emerging market government bonds and hard currency emerging market government and corporate bonds. The primary source of return for the Fund is asset allocation across bond-type asset classes. The asset allocation is based on an "investment clock" approach that uses economic data analysis to determine the position of major regions within a growth cycle. This is complemented by the forecasting of expected movements in real interest rates and inflation expectations, which are also crucial for the allocation across bond markets. Portfolio managers use all these as the basis for making allocation decisions, overweighting the best performing bond asset class in any current economic cycle based on experience and expectations. In the investment process, portfolio managers optimise the interest rate and credit risk of the overall fund and of the exposures to individual bond markets in order to achieve the investment objective.

## MARKET SUMMARY

The US inflation report for June surprised to the downside. Both the headline and core indices increased 0.2% MoM, 0.1% below market expectations. Chinese GDP data for the second quarter of this year confirmed the widely anticipated slowdown, while US retail sales for June rose for a third consecutive month. ECB's Knot said that core inflation in the Eurozone has likely plateaued and that rate hikes beyond July are possible but not certain. Both the Fed and the ECB raised rates by 25bp and refrained from providing any guidance about future rate moves. The BoJ tweaked its yield-curve-control to allow for more flexibility in dealing with spikes in yields. The US economy grew at a stronger-than-expected 2.4% annualized rate in Q2 '23, while German GDP stagnated. China's top leaders pledged more policy support to stimulate the economy once again. Major central banks approaching the end of rate-hike cycles and hopes for a soft-landing supported stock markets, while credit spreads moved moderately tighter. The BoJ's decision fueled a pronounced bear-steepening across bond markets. In FX, EUR-USD fell back below 1.10.

# **GENERAL INFORMATION**

Fund Manager:	VIG Investment Fund Management Hungary
Custodian:	Raiffeisen Bank Zrt.
Main distributor:	VIG Investment Fund Management Hungary
Benchmark composition:	Hurdle rate, annual 3.9%
ISIN code:	HU0000712401
Start:	08/12/2013
Currency:	PLN
Net Asset Value of the whole Fund:	17,857,530,996 HUF
Net Asset Value of P series:	21,696,688 PLN
Net Asset Value per unit:	1.106424 PLN

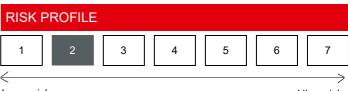
## DISTRIBUTORS

Aegon Towarzystwo Ubezpieczen na Zycie Spolka, ERSTE Group Bank AG Austria

SUGGESTED MINIMUM INVESTMENT PERIOD						
3 mths	6 mths	1 yr	2 yr	3 yr	4 yr	5 yr

ASSET ALLOCATION OF THE FUND	
Asset	Weight
T-bills	36.46 %
Government bonds	26.59 %
Collective securities	17.22 %
Corporate bonds	16.21 %
Mortgage debentures	1.10 %
Liabilities	-14.17 %
Receivables	12.29 %
Current account	4.98 %
Market value of open derivative positions	-0.67 %
Total	100,00 %
Derivative products	119.41 %
Net corrected leverage	114.08 %
Assets with over 10% weight	

There is no such instrument in the portfolio



Lower risk

Higer risk

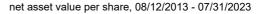
# VIG BondMaxx Total Return Bond Investment Fund

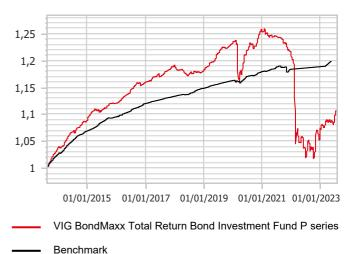


P series PLN MONTHLY report - 2023 JULY (made on: 07/31/2023)

Interval	Yield of note	Benchmark yield
From start	1.02 %	1.90 %
1 month	1.99 %	0.33 %
3 months	1.63 %	1.01 %
2022	-13.53 %	0.40 %
2021	-3.20 %	0.40 %
2020	2.16 %	1.42 %
2019	4.31 %	1.25 %
2018	-0.71 %	1.31 %
2017	2.62 %	1.20 %
2016	3.37 %	2.23 %
2015	3.07 %	2.52 %
2014	5.13 %	4.34 %

## NET PERFORMANCE OF THE SERIES





### **RISK INDICATORS**

Annualized standard deviation of the fund's weekly yields- based on 1 year	4.68 %
Annualized standard deviation of the benchmark's weekly yields- based on 1 year	0.25 %
Annualized standard deviation of the fund's weekly yields- based on 3 year	11.10 %
Annualized standard deviation of the fund's weekly yields- based on 5 year	12.56 %
WAM (Weighted Average Maturity)	2.45 years
WAL (Weighted Average Life)	2.79 years

#### TOP 10 POSITIONS Maturity Asset Counterparty / issuer Туре US T-Bill 11/30/23 Amerikai Egyesült Államok 11/30/2023 9.60 % zero coupon BTF 0 11/29/23 Francia Állam 11/29/2023 7.46 % zero coupon iShares USD TIPS UCITS ETF iShares USD TIPS UCITS ETF 6.77 % investment note BTF 0 04/17/24 Francia Állam 04/17/2024 zero coupon 6.62 % LONG GILT FUTURE Sep23 Buy derivatív Raiffeisen Hun 09/27/2023 6.04 % US 5YR NOTE (CBT) Sep23 Buy derivatív Raiffeisen Hun 09/29/2023 5.64 % US LONG BOND(CBT) Sep23 Buy 09/20/2023 derivatív Raiffeisen Hun 4.87 % iShares USD Corp Bond UCITS ETF iShares USD Corp Bond UCITS ETF investment note 4 49 % RATB 0 01/25/24 Osztrák Állam 01/25/2024 zero coupon 4.24 % iShares USD Short Duration Corp Bond iShares USD Short Duration Corp Bond UCITS ETF investment note 3.72 % UCITS ETF

#### Legal declaration

The recent document qualifies as Portfolio Report according to the Kbftv. requirements. It contains the following elements based on the last net asset value of the reporting month: presentation of the assets of the fund regarding asset type of portfolio investment and regarding other categories detailed in its investment policy; list of assets (issuers) representing more than 10% of the portfolio; net asset value of the fund, including the cumulated and the calculated value per unit share. Investors are kindly advised, that past performance of the fund does not guarantee future performance. The returns presented are to be considered without applicable taxes, distribution fees and commissions, fees related to account keeping and other costs in relation with holding an investment fund unit. Information presented in the Portfolio Report are for information purposes only, not intended to serve as investment advice, or any other offer. Investors are kindly advised to carefully read the Key Investors Document and Prospectus of the fund, in order to understand the risks of investing into the fund, and to be able to make an informed investor decision. The referred documents are available at the distribution locations and on the official website of VIG Fund Management Zrt. VIG Investment Fund Management Hungary | 1091 Budapest, Üllői út 1. | +36 1 477 4814 | alapkezelo@am.vig | www.vigam.hu