VIG Polish Money Market Fund

I series PLN

MONTHLY report - 2023 JUNE (made on: 06/30/2023)



INVESTMENT POLICY OF THE FUND

The objective of the fund is to offer to the investors calculable investment yields at low risk. The Fund Manager may exclusively invest its fund assets in bond-type assets, mainly securities issued or guaranteed by the Polish State. Furthermore, the Fund may to a limited extent invest in debt and equity securities issued or guaranteed by the European Union, or its organization, the European Central Bank or the European Investment Bank, provided that its credit rating is at least equal to that of the Polish state and is denominated in Polish zloty. Weighted average remaining duration of the assets in the portfolio of the Fund may not exceed 6 months, and the weighted average remaining life of the assets may not exceed 12 months. In addition, the remaining term of the individual securities can be no more than years, or 397 days until the next interest determination date. For the sake of liquidity, the Fund may keep its financial assets in form of bank deposit, as well. Assets of the Fund are 100% denominated in Polish zloty.

Aegon Polish Moneymarket Fund is not a guaranteed investment. The risk of loss of the principal is to be borne by the investor. An investment in Aegon Polish Moneymarket Fund is different from an investment in

deposits, with particular reference to the risk that the principal invested in Aegon Polish Moneymarket Fund is capable of fluctuation. Aegon Polish Moneymarket Fund does not rely on external support for guaranteeing the liquidity of the fund or stabilising the NAV per unit or share.

MARKET SUMMARY

In June Polish bond market had a moderately positive performance, yields decreased along the yield curve. Two-year yields decreased by 15 basis points, but 10-year yields also managed to end the month almost by 30 basis points lower. According to preliminary data, headline CPI in June decreased to 11,5% from May's 13% (Yoy), and also came in below market expectations (consensus was 11,8%), mainly driven by fuel, food and energy. High frequency data in June confirmed that economic activity in Poland kept falling but at a slower rate than in April: slowdown is significant, but so far a deep recession is not expected by analysts. The Polish central bank kept the base rate at 6.75% but propability for a possible rate cut(s) increased recently. However, new round of fiscal loosening, strong labour market and elevated and slowly sliding core inflation limit the room for monetary easing. Premature rate cuts in Poland might mean that it will take a very long time for inflation to return to target: models show that core inflation may stabilise around 5% YoY in 2024-25 in that case. Most probably we may see a possible rather symbolic rate cut by 25bps this year around November, but we see a possible risk for quicker (already in September) and deeper rate cuts.

GENERAL INFORMATION

Fund Manager: VIG Investment Fund Management Hungary

Custodian: Unicredit Bank Hungary Zrt.

Main distributor:

VIG Investment Fund
Management Hungary

Benchmark composition:

100% WIBID 1M Index

ISIN code: HU0000711619

Start: 10/26/2012

Currency: PLN

Net Asset Value of the whole

Fund: 153,301,227 PLN

Net Asset Value of I series: 55,752,697 PLN

Net Asset Value per unit: 1.185049 PLN

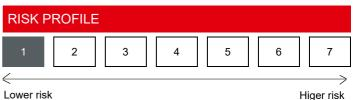
DISTRIBUTORS

Aegon Towarzystwo Ubezpieczen na Zycie Spolka

SUGGESTED MINIMUM I	INVESTMENT PERIOD
---------------------	-------------------

3 mths	6 mths	1 yr	2 yr	3 yr	4 yr	5 yr

Asset	Weight
Government bonds	54.38 %
T-bills	13.33 %
Deposit	19.76 %
Current account	11.03 %
Market value of open derivative positions	1.54 %
Liabilities	-0.03 %
Total	100,00 %
Derivative products	27.83 %
Net corrected leverage	100.12 %
Assets with over 10% weight	
POLGB 2023/10/25 4% (Lengyel Állam)	
POLGB 2024/04/25 2,5% (Lengyel Állam)	
POLAND EUR2024/01/15 3% (Lengyel Állam)	



■ VIG Polish Money Market Fund

I series PLN

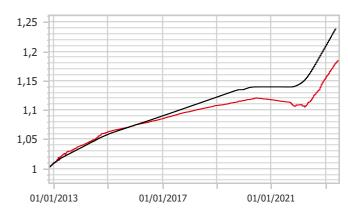
MONTHLY report - 2023 JUNE (made on: 06/30/2023)



NET YIELD PERFORMANCE OF THE SERIES			
Interval	Yield of note	Benchmark yield	
From start	1.60 %	2.08 %	
1 month	0.42 %	0.55 %	
3 months	1.39 %	1.67 %	
2022	3.92 %	5.55 %	
2021	-0.81 %	0.26 %	
2020	0.14 %	0.42 %	
2019	0.78 %	1.18 %	
2018	0.98 %	1.45 %	
2017	1.12 %	1.47 %	
2016	0.99 %	1.44 %	
2015	1.12 %	1.53 %	
2014	2.25 %	2.23 %	
2013	3.10 %	2.71 %	

NET PERFORMANCE OF THE SERIES

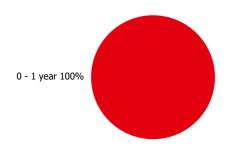
net asset value per share, 10/29/2012 - 06/30/2023



VIG Polish Money Market Fund I series

--- Benchmark

Bonds by tenor:



RISK INDICATORS	
Annualized standard deviation of the fund's weekly yields-based on 1 year	0.36 %
Annualized standard deviation of the benchmark's weekly yields- based on 1 year	0.21 %
Annualized standard deviation of the fund's weekly yields-based on 3 year	0.97 %
Annualized standard deviation of the fund's weekly yields-based on 5 year	1.00 %
WAM (Weighted Average Maturity)	0.35 years
WAL (Weighted Average Life)	0.35 years

TOP 10 POSITIONS				
Asset	Туре	Counterparty / issuer	Maturity	
POLGB 2023/10/25 4%	interest-bearing	Lengyel Állam	10/25/2023	27.26 %
PLN Betét	Betét	OTP Bank	07/31/2023	13.11 %
POLGB 2024/04/25 2,5%	interest-bearing	Lengyel Állam	04/25/2024	12.73 %
POLAND EUR2024/01/15 3%	interest-bearing	Lengyel Állam	01/15/2024	11.73 %
BTF 0 01/24/24	zero coupon	Francia Állam	01/24/2024	8.54 %
PLN Betét	Betét	Erste Bank Hun	07/05/2023	6.58 %
BTF 0 11/29/23	zero coupon	Francia Állam	11/29/2023	4.75 %
Magyar Államkötvény 2023/A	interest-bearing	Államadósság Kezelő Központ Zrt.	11/24/2023	2.46 %

CREDIT PROFILE			
Issuer	Rating*	Country	Weight
Államadósság Kezelő Központ Zrt.	BBB	HU	2.46 %
Országos Takarékpénztár és Kereskedelmi Bank Nyrt.	BBB	HU	13.11 %
Francia Állam	AA	FR	13.29 %
ERSTE BANK AG	Α	AT	6.58 %
Lengyel Állam	Α	PL	51.72 %

^{*:} Average rating of the big three credit rating agencies (S&P, Moody's, Fitch)

Legal declaration

The recent document qualifies as Portfolio Report according to the Kbftv. requirements. It contains the following elements based on the last net asset value of the reporting month: presentation of the assets of the fund regarding asset type of portfolio investment and regarding other categories detailed in its investment policy; list of assets (issuers) representing more than 10% of the portfolio; net asset value of the fund, including the cumulated and the calculated value per unit share. Investors are kindly advised, that past performance of the fund does not guarantee future performance. The returns presented are to be considered without applicable taxes, distribution fees and commissions, fees related to account keeping and other costs in relation with holding an investment fund unit. Information presented in the Portfolio Report are for information purposes only, not intended to serve as investment advice, or any other offer. Investors are kindly advised to carefully read the Key Investors Document and Prospectus of the fund, in order to understand the risks of investing into the fund, and to be able to make an informed investor decision. The referred documents are available at the distribution locations and on the official