

MONTHLY report - 2023 MARCH (made on: 03/31/2023)

INVESTMENT POLICY OF THE FUND

The objective of the fund is to offer to the investors calculable investment yields at low risk. The Fund Manager may exclusively invest its fund assets in bond-type assets, mainly securities issued or guaranteed by the Polish State. Furthermore, the Fund may to a limited extent invest in debt and equity securities issued or guaranteed by the European Union, or its organization, the European Central Bank or the European Investment Bank, provided that its credit rating is at least equal to that of the Polish state and is denominated in Polish zloty. Weighted average remaining duration of the assets in the portfolio of the Fund may not exceed 6 months, and the weighted average remaining life of the assets may not exceed 12 months. In addition, the remaining term of the individual securities can be no more than years, or 397 days until the next interest determination date. For the sake of liquidity, the Fund may keep its financial assets in form of bank deposit, as well. Assets of the Fund are 100% denominated in Polish zloty.

Aegon Polish Moneymarket Fund is not a guaranteed investment. The risk of loss of the principal is to be borne by the investor. An investment in Aegon Polish Moneymarket Fund is different from an investment in

deposits, with particular reference to the risk that the principal invested in Aegon Polish Moneymarket Fund is capable of

fluctuation. Aegon Polish Moneymarket Fund does not rely on external support for guaranteeing the liquidity of the fund or

stabilising the NAV per unit or share.

MARKET SUMMARY

I series PLN

The Polish bond market had a strong performance in March. The yield curve moved lower, with yields falling by 36 basis points at three-year maturity, 55 basis points at five-year maturity and 52 basis points at ten-year maturity. According to preliminary data, inflation in March may have fallen to 16.2% from the 18.4% in February, but still beat market expectations. Food prices and household energy prices remained elevated, while fuel prices rose only slightly. The inflation forecast has been revised downwards for the first time since 2020, with the central bank now expecting inflation to end this year at 11.9%, down from 13.1% previously. However, despite the more upbeat inflation picture, the central bank left the base rate unchanged at its March rate decision meeting, marking the sixth month of 6.75% and the possibility of rate cuts was not raised at the meeting. According to a Bloomberg poll in March, the Polish economy will grow by 0.7% in 2023, the first quarter GDP forecast was left unchanged, but the second quarter GDP expectation was lowered to 0.4% from 0.5%. The purchasing managers' index fell, with the manufacturing index dropping to 48.3 from 48.5 the previous month. The index is thus still below the 50 mark, as output and new orders are still falling due to the uncertain economic environment and high inflation. Industrial production fell 1.2% in February, well below market expectations of +1%. As for public finances, the state generated a deficit of PLN 11 279.7 million in February, bringing the 12-month rolling budget deficit to 0.77% of GDP.

GENERAL INFORMATION

Fund Manager:	AEGON Hungary Fund Manager Ltd.
Custodian:	Unicredit Bank Hungary Zrt.
Main distributor:	AEGON Hungary Fund Manager Ltd.
Benchmark composition:	100% WIBID 1M Index
ISIN code:	HU0000711619
Start:	10/26/2012
Currency:	PLN
Net Asset Value of the whole Fund:	151,118,240 PLN
Net Asset Value of I series:	48,138,534 PLN
Net Asset Value per unit:	1.168786 PLN

DISTRIBUTORS


Aegon Towarzystwo Ubezpieczen na Zycie Spolka

SUGGESTED MINIMUM INVESTMENT PERIOD						
3 mths	6 mths	1 yr	2 yr	3 yr	4 yr	5 yr

ASSET ALLOCATION OF THE FUND	
Asset	Weight
Government bonds	47.65 %
T-bills	32.01 %
Current account	19.92 %
Market value of open derivative positions	0.51 %
Liabilities	-0.08 %
Total	100,00 %
Derivative products	29.15 %
Net corrected leverage	100.02 %
Assets with over 10% weight	
POLGB 2023/04/25 0% (Lengyel Állam)	

POLGB 2023/10/25 4% (Lengyel Állam)

POLAND EUR2024/01/15 3% (Lengyel Állam)





MONTHLY report - 2023 MARCH (made on: 03/31/2023)

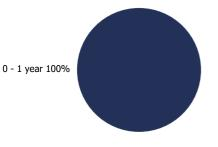
NET YIELD PERFORMANCE OF THE SERIES

NET TIELD PERFORMANCE OF THE SERIES			
Interval	Yield of note	Benchmark yield	
From start	1.51 %	1.97 %	
2022	3.92 %	5.55 %	
2021	-0.81 %	0.26 %	
2020	0.14 %	0.42 %	
2019	0.78 %	1.18 %	
2018	0.98 %	1.45 %	
2017	1.12 %	1.47 %	
2016	0.99 %	1.44 %	
2015	1.12 %	1.53 %	
2014	2.25 %	2.23 %	
2013	3.10 %	2.71 %	

Bonds by tenor:

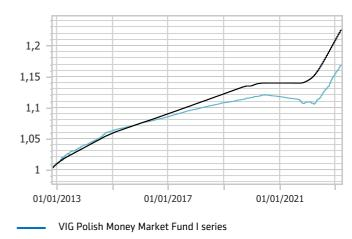
TOP 10 POSITIONS

I series PLN



NET PERFORMANCE OF THE SERIES

net asset value per share, 10/29/2012 - 03/31/2023



Benchmark

RISK INDICATORS FOR THE LAST 12 MONTHS	
Annualized standard deviation of the fund's weekly yields	0.48 %
Annualized standard deviation of the benchmark's weekly yields	0.21 %
WAM (Weighted Average Maturity)	0.32 years
WAL (Weighted Average Life)	0.32 years

Asset	Туре	Counterparty / issuer	Maturity
POLGB 2023/04/25 0%	zero coupon	Lengyel Állam	04/25/2023
POLGB 2023/10/25 4%	interest-bearing	Lengyel Állam	10/25/2023
POLAND EUR2024/01/15 3%	interest-bearing	Lengyel Állam	01/15/2024
DBR 1,5% 05/15/23	interest-bearing	Német Állam	05/15/2023
BTF 0 11/29/23	zero coupon	Francia Állam	11/29/2023
Magyar Államkötvény 2023/A	interest-bearing	Államadósság Kezelő Központ Zrt.	11/24/2023

CREDIT PROFILE			
lssuer	Rating*	Country	Weight
Államadósság Kezelő Központ Zrt.	BBB	HU	2.44 %
Német Állam	AAA	DE	9.39 %
Francia Állam	AA	FR	5.04 %
Lengyel Állam	А	PL	63.72 %

*: Average rating of the big three credit rating agencies (S&P, Moody's, Fitch)

Legal declaration

The recent document qualifies as Portfolio Report according to the Kbftv. requirements. It contains the following elements based on the last net asset value of the reporting month: presentation of the assets of the fund regarding asset type of portfolio investment and regarding other categories detailed in its investment policy; list of assets (issuers) representing more than 10% of the portfolio; net asset value of the fund, including the cumulated and the calculated value per unit share. Investors are kindly advised, that past performance of the fund does not guarantee future performance. The returns presented are to be considered without applicable taxes, distribution fees and commissions, fees related to account keeping and other costs in relation with holding an investment fund unit. Information presented in the Portfolio Report are for information purposes only, not intended to serve as investment advice, or any other offer. Investors are kindly advised to carefully read the Key Investors Document and Prospectus of the fund, in order to understand the risks of investing into the distribution locations and on the official website of Aegon Alapkezelő Zrt. | 1085 Budapest, Kálvin tér 12-13. | +36 1 477 4814 | alapkezel@aegon.hu | www.aegonalapkezelo.hu