VIG Polish Money Market Fund

A series PLN MONTHLY report - 2023 MAY (made on: 05/31/2023)



INVESTMENT POLICY OF THE FUND

The objective of the fund is to offer to the investors calculable investment yields at low risk. The Fund Manager may exclusively invest its fund assets in bond-type assets, mainly securities issued or guaranteed by the Polish State. Furthermore, the Fund may to a limited extent invest in debt and equity securities issued or guaranteed by the European Union, or its organization, the European Central Bank or the European Investment Bank, provided that its credit rating is at least equal to that of the Polish state and is denominated in Polish zloty. Weighted average remaining duration of the assets in the portfolio of the Fund may not exceed 6 months, and the weighted average remaining life of the assets may not exceed 12 months. In addition, the remaining term of the individual securities can be no more than years, or 397 days until the next interest determination date. For the sake of liquidity, the Fund may keep its financial assets in form of bank deposit, as well. Assets of the Fund are 100% denominated in Polish zloty.

Aegon Polish Moneymarket Fund is not a guaranteed investment. The risk of loss of the principal is to be borne by the investor. An investment in Aegon Polish Moneymarket Fund is different from an investment in

deposits, with particular reference to the risk that the principal invested in Aegon Polish Moneymarket Fund is capable of fluctuation. Aegon Polish Moneymarket Fund does not rely on external support for guaranteeing the liquidity of the fund or stabilising the NAV per unit or share.

MARKET SUMMARY

May saw mixed movements in the Polish bond market. The short and long ends of the yield curve moved higher, but yields at the four to five-year maturity remained mostly unchanged. One-year yields rose by 25 basis points, but 10-year yields also managed to end the month 15 basis points higher. According to preliminary data, inflation in May was revised down to 13% from April's 14.7%, and also came in below market expectations. Inflation has not been this low since April last year, mainly due to a slowdown in food prices. On a monthly basis, the slowdown in inflation is also visible, as the month-on-month indicator was 0% compared to April. The Polish central bank kept the base rate at 6.75% for the eighth consecutive month at its rate decision meeting in early April. Inflation is not that far from the single-digit range, so it is possible that a rate cut could start before October, however, new fiscal loosening introduced by the government may decrease the room for monetary easing. The Polish economy's performance in the first quarter was down 0.3% year-on-year, but GDP growth was 3.8% on a quarterly basis. A Bloomberg poll in May put annual growth at 0.7% this year and the economy could expand by 2.8% next year. The purchasing managers' index rose in May, with the manufacturing index rising to 47 from 46.6 the previous month. The index is thus still below the 50 mark, as output and new orders are still falling due to the uncertain economic environment and high inflation. Industrial production fell 6.4% in April, below market expectations of -3.4%. As for public finances, the state generated a surplus of PLN 2,001.7 million in April, reducing the 12-month rolling budget deficit to 0.99% of GDP.

GENERAL INFORMATION

Fund Manager:	VIG Investment Fund Management Hungary
Custodian:	Unicredit Bank Hungary Zrt.
Main distributor:	VIG Investment Fund Management Hungary
Benchmark composition:	100% WIBID 1M Index
ISIN code:	HU0000711601
Start:	10/26/2012
Currency:	PLN
Net Asset Value of the whole Fund:	152,010,026 PLN
Net Asset Value of A series:	97,643,892 PLN
Net Asset Value per unit:	1.152901 PLN

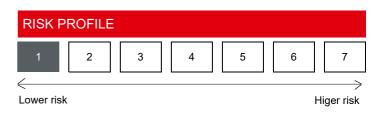
DISTRIBUTORS

Aegon Towarzystwo Ubezpieczen na Zycie Spolka

SUGGESTED MINIMUM INVESTMENT PERIOD						
3 mths	6 mths	1 yr	2 yr	3 yr	4 yr	5 yr

ASSET ALLOCATION OF THE FUND Asset Weight Government bonds 51.41 % T-bills 13.62 % I jabilities -71.52 % Receivables 71.50 % Current account 27.47 % 6.59 % Deposit Market value of open derivative positions 0.93 % Total 100.00 % Derivative products 28.47 % Net corrected leverage 99.86 % Assets with over 10% weight POLGB 2023/10/25 4% (Lengyel Állam)

POLAND EUR2024/01/15 3% (Lengyel Állam)



VIG Polish Money Market Fund

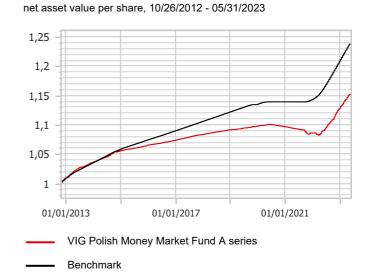


A series PLN MONTHLY report - 2023 MAY (made on: 05/31/2023)

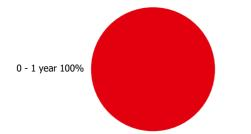
NET YIELD PERFORMANCE OF THE SERIES

Interval	Yield of note	Benchmark yield
From start	1.35 %	2.05 %
1 month	0.46 %	0.60 %
3 months	1.38 %	1.69 %
2022	3.71 %	5.55 %
2021	-1.01 %	0.26 %
2020	-0.07 %	0.42 %
2019	0.57 %	1.18 %
2018	0.78 %	1.45 %
2017	0.92 %	1.47 %
2016	0.79 %	1.44 %
2015	0.92 %	1.53 %
2014	1.85 %	2.23 %
2013	2.89 %	2.71 %

NET PERFORMANCE OF THE SERIES



Bonds by tenor:



RISK INDICATORS Annualized standard deviation of the fund's weekly yields-0.38 % based on 1 year Annualized standard deviation of the benchmark's weekly 0.21 % yields- based on 1 year Annualized standard deviation of the fund's weekly yields-0.96 % based on 3 year Annualized standard deviation of the fund's weekly yields-0.99 % based on 5 year WAM (Weighted Average Maturity) 0.37 years WAL (Weighted Average Life) 0.37 years

TOP 10 POSITIONS

Asset	Туре	Counterparty / issuer	Maturity	
POLGB 2023/10/25 4%	interest-bearing	Lengyel Állam	10/25/2023	27.37 %
POLAND EUR2024/01/15 3%	interest-bearing	Lengyel Állam	01/15/2024	12.06 %
POLGB 2024/04/25 2,5%	interest-bearing	Lengyel Állam	04/25/2024	9.59 %
BTF 0 01/24/24	zero coupon	Francia Állam	01/24/2024	8.77 %
PLN Betét	Betét	Erste Bank Hun	06/07/2023	6.60 %
BTF 0 11/29/23	zero coupon	Francia Állam	11/29/2023	4.88 %
Magyar Államkötvény 2023/A	interest-bearing	Államadósság Kezelő Központ Zrt.	11/24/2023	2.48 %

CREDIT PROFILE

Rating*	Country	Weight
BBB	HU	2.48 %
AA	FR	13.65 %
А	AT	6.60 %
А	PL	49.02 %
	BBB	BBBHUAAFRAAT

*: Average rating of the big three credit rating agencies (S&P, Moody's, Fitch)

Legal declaration

The recent document qualifies as Portfolio Report according to the Kbftv. requirements. It contains the following elements based on the last net asset value of the reporting month: presentation of the assets of the fund regarding asset type of portfolio investment and regarding other categories detailed in its investment policy; list of assets (issuers) representing more than 10% of the portfolio; net asset value of the fund, including the cumulated and the calculated value per unit share. Investors are kindly advised, that past performance of the fund does not guarantee future performance. The returns presented are to be considered without applicable taxes, distribution fees and commissions, fees related to account keeping and other costs in relation with holding an investment fund mult. Information presented in the Portfolio Report are for information purposes only, not intended to serve as investment advice, or any other offer. Investors are kindly advised to carefully read the Key Investors Document and Prospectus of the fund, in order to understand the risks of investing into the fund, and to be able to make an informed investor decision. The referred documents are available at the distribution locations and on the official website of VIG Fund Management Zrt. VIG Investment Fund Management Hungary | 1091 Budapest, Üllői út 1. | +36 1 477 4814 | alapkezelo@am.vig | www.vigam.hu