Aegon Russia Equity Fund institutional series

GENERAL INFORMATION

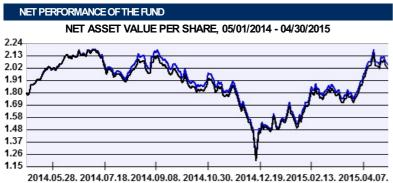
Fund Manager:	AEGON Hungary Fund Manager Ltd.	
Custodian:	Unicredit Bank Hungary Zrt.	
Main distributor:	AEGON Hungary Fund Manager Ltd.	
Benchmark composition:	95% RXUSD Index + 5% US Libor Total Return 1M Index	
ISIN code:	HU0000709514	
Start:	12/10/2010	
Currency:	HUF	
Total Net Asset Value of the whole Fund:	3,777,966,596 HUF	
Net Asset Value of institutional series:	1,397,717,302 HUF	
Net Asset Value per unit:	2.047081 HUF	

INVESTMENT POLICY OF THE FUND:

The fund aims to share in the yields of the Russian equity market, and to profit from Russia's economic growth through share price gains and dividend income. Given the risk profiles of the equity investments, the fund is classified as a high-risk investment. The fund's portfolio primarily consists of the publicly issued shares of foreign companies. The main investment targets are the stock exchange-traded shares of companies that maintain an active presence in Russia or the former CIS states, or which generate the bulk of their revenues in these countries. When building the fund's portfolio, beyond the minimum statutory requirements, the principles of safety and maximum diversification (the spreading of risk) are observed. The fund management company, exercising all due care, determines the means of utilising the fund's resources on the basis of its own judgement and decisions, while observing the relevant legal provisions and the limitations stipulated in the Fund Documentation and by taking into account the macroeconomic environment of the investment markets, relying primarily on fundamental analysis. When compiling the portfolio, it is shares that determine the nature of the fund, and thus the proportion of shares that may be held in the fund at any given moment may reach the prevailing statutory maximum. The weights, within the portfolio, of shares traded in the Russian market are determined with a view to ensuring that the fund - in line with our expectations with regard to future risks and yields - achieves its objective, which is to outperform the benchmark advertised by the fund, over the longer term. The fund records its assets in forint; the fund management company may, at its own discretion, choose to hedge all or a part of its currency risks with forward currency positions, in compliance with the applicable statutory requirements. Under the current legislation the proportion of shares in the portfolio may be up to 100%.

DISTRIBUTORS

Aegon Magyarország Befektetési Alapkezelő Zrt., Equilor Befektetési Zrt, Raiffeisen Bank Zrt.



- Aegon Russia Equity Fund institutional series ----- Benchmark

Past performance is no guarantee of future results. This report should not be considered as an offer or investment advisory. The Fund Prospectus contains the detailed conditions of the investment. The distribution costs of the fund purchase can be found at the distributors.

MARKET SUMMARY:

Major developed equity markets started April with hitting new all time highs. However, the second half of the month brought in some profit taking. European equities suffered a substantial correction for the first time in several months as bond yields spiked. The EURUSD retested the multi-year lows set in March, then staged a correction following the steep declines. Oil prices edged higher hitting YTD highs buoyed by a massive downscale in US drilling activity as well as easing storage capacity concerns. The Russian equity market gained more than 13% in HUF terms thanks to the rising oil prices and ruble appreciation.

ASSET ALLOCATION OF THE FUND ON 04/30/2015		
Asset type	Weight	
International equities	96.52 %	
Current account	3.75 %	
Liabilities	-0.28 %	
Receivables	0.02 %	
total	100,00 %	
Derivative products	0.00 %	
Net corrected leverage	100.11 %	
TOP 5 POSITIONS		

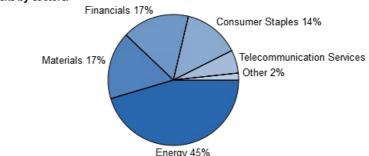
LUKOIL SBERBANK-Sponsored GDR Gazprom GDR MAGNIT OJSC.SPON NORILSK NICKEL

Assets with over 10% weight

LUKOIL

SBERBANK-Sponsored GDR





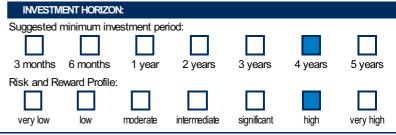
NET YIELD PERFORMANCE OF THE FUND:

Interval	Yield of note	Benchmark yield
From start	-2.12 %	-2.60 %
2014	-31.20 %	-31.22 %
2013	-0.40 %	-1.19 %
2012	6.45 %	7.91 %
2011	-10.94 %	-12.34 %

RISK INDICATORS FOR THE LAST 12 MONTHS:

Annualized standard deviation of the fund's weekly yields: 38.02 %

Annualized standard deviation of the benchmark's weekly yields: 38.18 %



EGON Befektetési Alapkezelő

