# ■ VIG Polish Equity Investment Fund

A series PLN

MONTHLY report - 2025 MAY (made on: 05/31/2025)



# INVESTMENT POLICY OF THE FUND

The Fund aims to share in the returns of the Polish stock market, and to profit from Polish economic growth through stock prices and dividend income. In accordance with the risk characteristics of equity investments, the Fund qualifies as a high-risk investment. According to the Fund Manager's intentions, the bulk of the Fund's portfolio is made up of the shares of foreign companies issued through public offerings. The primary investment targets are the securities, traded on the stock exchange or about to be listed on the stock exchange, of companies that operate in Poland or that derive a significant portion of their revenues from Poland, or whose shares are listed on the Warsaw Stock Exchange. The Fund may also invest in equities of other Central and Eastern European companies (Austria, Czech Republic, Hungary, Russia, Romania and Turkey). When developing the portfolio, the shares determine the nature of the Fund, and thus the proportion of shares that can be held in the Fund at any given time may reach the prevailing legal maximum. The Fund holds more than 30% of its assets in currencies other than the local currency (HUF).

## MARKET SUMMARY

The US stock market rose in May, supported by strong reports from large technology companies and a technical rebound from low positioning. The S&P 500 index's multi-day rally and persistent buying by retail investors signaled positive sentiment, but this was not matched by institutional interest, with large investment funds tending to wait and see. The market was negatively affected by the intensification of the trade war rhetoric, Donald Trump's tariff threats and the Fed's monetary wait-and-see approach. Although service sector and labor market data remained strong, some macroeconomic indicators and the slowdown in retail consumption are cause for concern. Most GDP estimates point to a decline, and the Fed has also adopted a wait-and-see stance. In the words of the chairman of the Federal Reserve, 'waiting costs nothing'.

In Europe, stock markets, especially the German market, have outperformed, supported by algorithmic buying, a strong euro and a weak dollar. However, economic data does not paint a uniform picture: inflationary pressures in France and Germany are easing, which could give the European Central Bank room to cut interest rates, but important macroeconomic indicators have declined in several countries (e.g. France, Italy). Domestic political uncertainties in Germany, which culminated in difficulties surrounding Merz's election, caused temporary turmoil, but the markets did not react with a panic. According to interest rate market expectations, the European Central Bank will begin cutting interest rates later this year.

Despite a mixed international market sentiment, Central European equity markets strengthened in May. Throughout the month, investor sentiment was influenced by U.S. economic data and global trade outlooks. In Europe, cautious optimism prevailed, while Asian markets exhibited more subdued movements. After stronger performances in Hungary and Poland in the previous month, May saw outperformance from Romania and the Czech Republic, which had lagged behind earlier. The Polish WIG20 index posted a slight gain despite uncertainties surrounding the Polish elections. Among the best-performing stocks were companies such as Polimex, Shoper, and Enea, all of which showed significant growth in May. In contrast, Eurocash, PCF Group, and Cyfrowy Polsat experienced a decline in their share prices.

## **GENERAL INFORMATION**

Fund Manager:

VIG Investment Fund
Management Hungary

Custodian:

Unicredit Bank Hungary Zrt.

Main distributor: VIG Investment Fund Management Hungary

Benchmark composition: 100% MSCI Poland IMI Loc Net

ISIN code: HU0000710835 Start: 01/22/2019

Currency: PLN

Net Asset Value of the whole 223,054,228 PLN

Net Asset Value of A series: 106,766,694 PLN

Net Asset Value per unit: 1.293555 PLN


## **DISTRIBUTORS**

Vienna Life TU na Zycie S.A. Vienna Insurance Group

## SUGGESTED MINIMUM INVESTMENT PERIOD

3 mths	6 mths	1 yr	2 yr	3 yr	4 yr	5 yr
--------	--------	------	------	------	------	------

ASSET ALLOCATION OF THE FUND	
Asset	Weight
International equities	88.82 %
Collective securities	2.00 %
Current account	9.50 %
Liabilities	-0.49 %
Receivables	0.17 %
Total	100,00 %
Derivative products	16.93 %
Net corrected leverage	116.81 %
Assets with over 10% weight	
PKO Bank	



# ■ VIG Polish Equity Investment Fund

A series PLN MONTHLY report - 2025 MAY (made on: 05/31/2025)



NET YIELD PERFORMANCE OF THE SERIES				
Interval	Yield of note	Benchmark yield		
YTD	26.72 %	29.26 %		
From launch	4.13 %	6.07 %		
1 month	1.84 %	2.76 %		
3 months	8.90 %	10.56 %		
2024	-3.93 %	0.51 %		
2023	36.81 %	35.25 %		
2022	-23.07 %	-18.45 %		

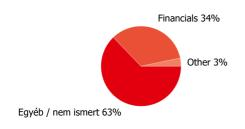
20.14 %

-9.19 %

#### Stocks by sectors

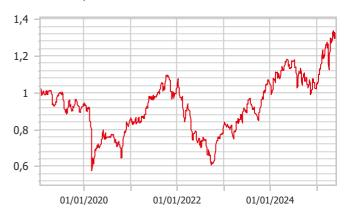
2021

2020



## **NET PERFORMANCE OF THE SERIES**

net asset value per share, 01/22/2019 - 05/31/2025



RISK INDICATORS	
Annualized standard deviation of the fund's weekly yields-based on 1 year	23.50 %
Annualized standard deviation of the benchmark's weekly yields- based on 1 year	22.80 %
Annualized standard deviation of the fund's weekly yields-based on 3 year	22.18 %
Annualized standard deviation of the fund's weekly yields-based on 5 year	22.86 %
WAM (Weighted Average Maturity)	0.00 years
WAL (Weighted Average Life)	0.00 years

TOP 10 POSITIONS						
Asset	Туре	Counterparty / issuer	Maturity			
PKO Bank	share	PKO Bank Polski SA		13.71 %		
Polski Koncern Naftowy	share	PL Koncern Naftowy		9.73 %		
Bank Pekao SA	share	Bank Pekao Sa		8.59 %		
POWSZECHNY ZAKŁAD UBEZPIECZEŃ	share	POWSZECHNY ZAKŁAD UBEZPIECZEŃ		8.44 %		
Dino Polska SA	share	DINO POLSKA SA		5.88 %		
MIDWIG INDEX FUT Jun25 Buy	derivative	Erste Bef. Hun	06/20/2025	5.54 %		
Allegro.eu SA	share	Allegro.eu SA		4.41 %		
KGHM Polska SA	share	KGHM Ploska SA		4.13 %		
SANTANDER BANK POLSKA SA	share	Santander Bank Polska S.A.		4.12 %		
LPP	share	LPP		3.57 %		

21.27 %

-9.83 %

### Legal declaration

The recent document qualifies as Portfolio Report according to the Kbftv. requirements. It contains the following elements based on the last net asset value of the reporting month: presentation of the assets of the fund regarding asset type of portfolio investment and regarding other categories detailed in its investment policy; list of assets (issuers) representing more than 10% of the portfolio; net asset value of the fund, including the cumulated and the calculated value per unit share. Investors are kindly advised, that past performance of the fund does not guarantee future performance. The returns presented are to be considered without applicable taxes, distribution fees and commissions, fees related to account keeping and other costs in relation with holding an investment fund unit. Information presented in Portfolio Report are for information purposes only, not intended to serve as investment advice, or any other offer. Investors are kindly advised to carefully read the Key Investors Document and Prospectus of the fund, in order to understand the risks of investing into the fund, and to be able to make an informed investor decision. The referred documents are available at the distribution locations and on the official website of VIG Fund Management Zrt. VIG Investment Fund Management Hungary | 1091 Budapest, Üllői út 1. | +36 1 477 4814 | alapkezelo@am.vig | www.vigam.hu